# Oracle® Hospitality Cruise Shipboard Property Management System Malaysia Immigration User Guide Release 8.0

E84865-01

October 2017



Copyright © 1995, 2017, Oracle and/or its affiliates. All rights reserved.

This software and related documentation are provided under a license agreement containing restrictions on use and disclosure and are protected by intellectual property laws. Except as expressly permitted in your license agreement or allowed by law, you may not use, copy, reproduce, translate, broadcast, modify, license, transmit, distribute, exhibit, perform, publish, or display any part, in any form, or by any means. Reverse engineering, disassembly, or decompilation of this software, unless required by law for interoperability, is prohibited.

The information contained herein is subject to change without notice and is not warranted to be error-free. If you find any errors, please report them to us in writing.

If this software or related documentation is delivered to the U.S. Government or anyone licensing it on behalf of the U.S. Government, then the following notice is applicable:

U.S. GOVERNMENT END USERS: Oracle programs, including any operating system, integrated software, any programs installed on the hardware, and/or documentation, delivered to U.S. Government end users are commercial computer software pursuant to the applicable Federal Acquisition Regulation and agency-specific supplemental regulations. As such, use, duplication, disclosure, modification, and adaptation of the programs, including any operating system, integrated software, any programs installed on the hardware, and/or documentation, shall be subject to license terms and license restrictions applicable to the programs. No other rights are granted to the U.S. Government.

This software or hardware is developed for general use in a variety of information management applications. It is not developed or intended for use in any inherently dangerous applications, including applications that may create a risk of personal injury. If you use this software or hardware in dangerous applications, then you shall be responsible to take all appropriate fail-safe, backup, redundancy, and other measures to ensure its safe use. Oracle Corporation and its affiliates disclaim any liability for any damages caused by use of this software or hardware in dangerous applications.

Oracle and Java are registered trademarks of Oracle and/or its affiliates. Other names may be trademarks of their respective owners.

Intel and Intel Xeon are trademarks or registered trademarks of Intel Corporation. All SPARC trademarks are used under license and are trademarks or registered trademarks of SPARC International, Inc. AMD, Opteron, the AMD logo, and the AMD Opteron logo are trademarks or registered trademarks of Advanced Micro Devices. UNIX is a registered trademark of The Open Group.

This software or hardware and documentation may provide access to or information on content, products, and services from third parties. Oracle Corporation and its affiliates are not responsible for and expressly disclaim all warranties of any kind with respect to third-party content, products, and services. Oracle Corporation and its affiliates will not be responsible for any loss, costs, or damages incurred due to your access to or use of third-party content, products, or services.

## **Contents**

Tabl	les	4
Figu	ıres	5
Prefa	ace	6
A	Audience	6
C	Customer Support	6
	Documentation	
R	Revision History	6
Prer	equisites, Supported Systems, and Compatibility	7
P	rerequisites	7
C	Compatibility	7
1 M	Ialaysia Immigration	8
1.	.1. Setting up Electronic Manifest	8
1.	.1. Generating Manifest File	9
1.	.2. Viewing Generated File	11
App	endix A. Manifest Data Type	12

## **Tables**

Table 1-1 – Field description of Electronic Manifest Setup screen	8
Table 1-2 - Information displayed on Malaysia Immigration File Transfer Details	
Table A-1 - Manifest Header Data Type	12
Table A-2 - Manifest Field Data Type	12

4 Tables

## **Figures**

Figure 1-1 – Electronic Manifest Setup screen	.8
Figure 1-2 - Generate Manifest screen	
Figure 1-3 - Sample Manifest file	11

Figures 5

### **Preface**

The Malaysia Immigration module is a program that collect and submit pre-arrival passengers' details electronically to Malaysia Customs and Immigration in accordance to Malaysia Customs and Immigration requirements.

#### **Audience**

This document is intended for application specialist and end-users of Oracle Hospitality Cruise Shipboard Property Management System (SPMS).

### **Customer Support**

To contact Oracle Customer Support, access My Oracle Support at the following URL: https://support.oracle.com

When contacting Customer Support, please provide the following:

- Product version and program/module name
- Functional and technical description of the problem (include business impact)
- Detailed step-by-step instructions to re-create
- Exact error message received
- Screen shots of each step you take

### **Documentation**

Oracle Hospitality product documentation is available on the Oracle Help Center at <a href="http://docs.oracle.com/en/industries/hospitality/">http://docs.oracle.com/en/industries/hospitality/</a>

### **Revision History**

Date	Description of Change
October 2017	Initial publication.

6 Preface

## Prerequisites, Supported Systems, and Compatibility

This section describes the minimum requirements to use the Malaysia Immigration module in Oracle Hospitality Cruise Shipboard Property Management System (SPMS).

### **Prerequisites**

Malaysia Immigration.exe

### Compatibility

SPMS version 8.0 or later. For customers operating below version 8.0, database upgrade to the recommended or latest version is required.

### 1 Malaysia Immigration

The Malaysia Customs and Immigration department requires the Ship's operator to submit a pre-arrival passenger manifest before the ship arrives at port. Prior to generating the electronic manifest, you are require to update the ship information, arrival/depart port in Manifest Parameter Setting in Malaysia Immigration module.

### 1.1. Setting up Electronic Manifest

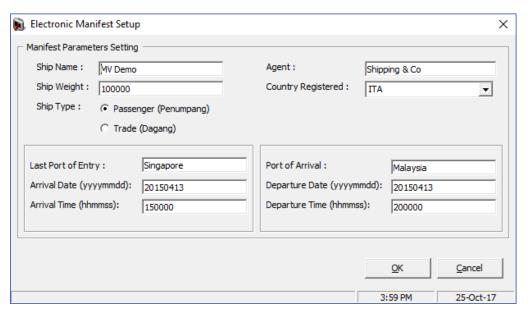


Figure 1-1 - Electronic Manifest Setup screen

Table 1-1 - Field description of Electronic Manifest Setup screen

Field Name	Descriptions		
Ship Name	The Registered Name of the vessel.		
Ship Weight	The weight of the vessel measured in gross registered tons (GRT).		
Ship Type	Type of ship: Passenger or Cargo.		
Agent	The Port Agent company name.		
Country Registered	Country the Ship is registered.		
Last Port of Entry	The port where the ship last entered.		
Arrival Date	Arrival date at last port.		
Arrival Time	Arrival time at last port.		
Port of Arrival	Next embarkation port of the ship		
Departure Date	Departure date from Port of Arrival.		
Departure Time	Departure time from Port of Arrival.		

- 1. Launch Malaysia Immigration program.
- 2. From the **Electronic Manifest**, **Setup** screen, enter all the above information.
- 3. Click **OK** to save.

### 1.1. Generating Manifest File

A manifest file is typically generated after the ship departs from the last port, and may varies depending on the require of the port of call.

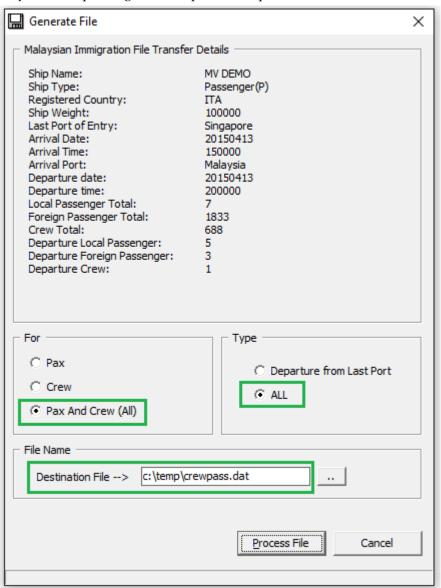


Figure 1-2 - Generate Manifest screen

Table 1-2 - Information displayed on Malaysia Immigration File Transfer Details

Field Name	Description		
Ship Name	The Registered Name of the vessel.		
Ship Weight	The weight of the vessel measured in gross registered tons (GRT).		
Ship Type	Type of ship – Passenger or Cargo.		
Agent	The Port Agent company name.		
Country Registered	Country the Ship is registered.		
Last Port of Entry	The port where the ship last entered.		
Arrival Date	Arrival date at last port.		
Arrival Time	Arrival time at last port.		
Port of Arrival	Next embarkation port of the ship.		
Departure Date	Departure date from Port of Arrival.		
Departure Time	Departure time from Port of Arrival.		
Local Passenger	Total Malaysian citizen registered on-board.		
Foreign Passenger	Total Non-Malaysian citizen registered onboard.		
Crew Total	Total Crew currently checked-in.		
Departure Local Passenger	Total Malaysian citizen checked-in today (based on Departure Date Setup).		
Departure Foreign Passenger	Total Non-Malaysian citizen checked-in today (based on Departure Date Setup).		
Departure Crew	Total Crew (all nationalities) checked-in today (based on Departure Date Setup).		

- 1. From the **Electronic Manifest** menu, select **To File** option.
- 2. Information entered in the Setup section is populated in the Malaysia Immigration File Transfer Details section. Refer above table for details.
- 3. Select **Pax and Crew (All)** to generate a manifest for all passenger and crew, or select individually to generate a separate list.
- 4. Select one of this option in **Type** section.
  - Departure from Last Port: This is use when the ship has left the arrival port and manifest are to include those passenger and crew that checkedin today.
  - ALL: This is use when the ship is on the way to the arrival port and ship requires to submit the manifest report to the Malaysia Immigration prior to the arrival at port.
- 5. Enter the destination path and the file name in the **File Name** section, and then click **Process File**.
- 6. Click **Yes** on Electronic Manifest File Creation prompt. The file generation may take a while depending on the number of records on file.

7. Click **OK** at the File Created Successfully Prompt to close.

### 1.2. Viewing Generated File

- 1. From the Window Explorer, navigate to the destination file path.
- 2. Open the output file with Notepad program.
- 3. Verify the information is accurate before submitting the file to the Malaysia Immigration. Refer Manifest Data Type for more information.

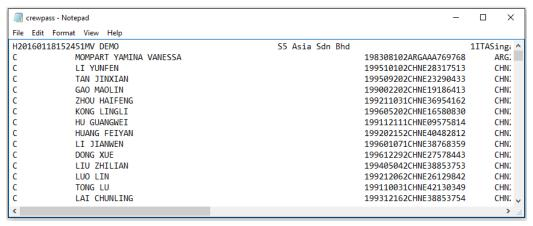


Figure 1-3 - Sample Manifest file

## Appendix A. Manifest Data Type

This section describes the Data Type available to the Malaysia Immigration Manifest.

Table A-1 - Manifest Header Data Type

Field Name	Data Type (Length)	Remarks
Header	Char (1)	"H"
File Generate Date Time	Char (14)	yyyymmddhhmmss
Ship Name	Char (40)	
Agent	Char (40)	
Ship Type	Char (1)	1-Passenger, 2-Trade
Country Registered	Char (3)	
Last Port of Entry	Char (40)	
Arrival Date	Char (8)	yyyymmdd
Arrival Time	Char (6)	hhmmss
Port of Arrival	Char (40)	
Departure Date	Char (8)	yyyymmdd
Departure Time	Char (6)	hhmmss
Total Passenger	Char (12)	
Ship Weight	Char (6)	
Total Local Passenger	Char (6)	
Total Foreign Passenger	Char (6)	
Default Value	Char (2)	Always "01"

Table A-2 - Manifest Field Data Type

Field Name	Data Type (Length)	Remarks
Passenger Type	Char (1)	P-Local Passenger, F-Foreign Passenger
National ID	Char (12)	1-Poteight assenger
Name	Char (60)	
Birth Date	Char (8)	yyyymmdd
Gender	Char (1)	1-Male, 2-Female
Nationality	Char (3)	
Passport Number	Char (15)	
Passport Issue Country	Char (3)	
Passport Expiry Date	Char (8)	yyyymmdd
Passenger Status	Char (1)	0-Crew,
		1-Pax Embark Today,
		2-Pax Embark Not Today

12 Manifest Data Type